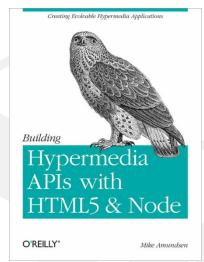
Mike Amundsen

The Costs and Benefits of Building Hypermedia APIs (with Node.js)





Mike Amundsen

- Author
- Presenter
- Software Explorer
- Principal API Architect





OK, let's get started...



Theonia

"a looking at, viewing, beholding"



Theory

"a looking at, viewing, beholding"



Praxis

"doing"



Practice

"doing"



First, a message from Donald Norman...








"The value of a well-designed object,
Is when it has such a rich set of affordances,
That the people who use it,
Can do things with it,
That the designer never imagined."



"The value of a well-designed object, Is when it has such a rich set of affordances,

That the people who use it, Can do things with it, That the designer never imagined."






"The value of a well-designed object, Is when it has such a rich set of affordances, That the people who use it,

Can do things with it, That the designer never imagined."






"The value of a well-designed object, Is when it has such a rich set of affordances, That the people who use it, Can do things with it,


That the designer never imagined."





"The value of a well-designed object, Is when it has such a rich set of affordances, That the people who use it, Can do things with it, That the designer never imagined."





Some background...



The foundation for perception is ambient, ecologically available information.

Affordances are all "action possibilities" latent in the environment.

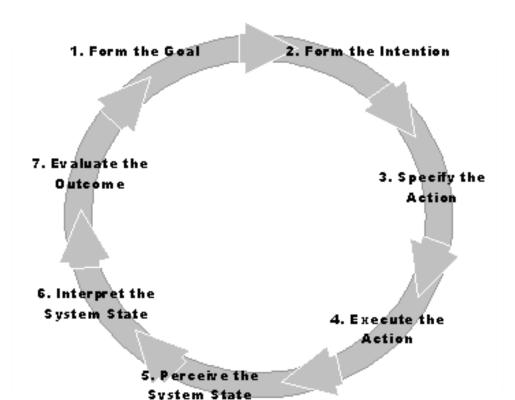
Theory of Affordances, 1979

- James J. Gibson






Seven Stages of Action




The Design of Everyday Things, 1988 - Donald Norman





Knowledge ("head" vs. "world")

Property	Knowledge in the World	Knowledge in the Head
Learning	Learning not required. Interpretation substitutes for learning. How easy it is to interpret information is the world depends upon how well it exploits natural mappings and constraints.	Requires learning, which can be considerable. Learning is made easier if there is meaning of structure to the material (or if there is a good mental model).
Efficiency of use	Tends to be slowed up by the need to find and interpret the external information.	Can be very efficient
Ease of use at first encounter	High	Low





- "Hypermedia is defined by the presence of application control information embedded within, or as a layer above, the presentation of information" (2001)
- "When I say [Hypermedia], I mean the simultaneous presentation of information and controls such that the information becomes the affordance through which the user obtains choices and selects actions" (2008)

Architectural Styles and the Design of Network-based Software, 2001







- "Hypermedia is defined by the presence of application control information embedded within, or as a layer above, the presentation of information" (2001)
- "When I say [Hypermedia], I mean the simultaneous presentation of information and controls such that the information becomes the affordance through which the user obtains choices and selects actions" (2008)

Architectural Styles and the Design of Network-based Software, 2001

- Roy T. Fielding





Affordances make Hypermedia possible.



Design #1: A big pile of Affordances



- Maze+XML media type
- First design in late 2010, registered w/ IANA 2011
- "...an XML data format for sharing maze state information between clients and servers. It can be used to implement simple mazes, adventure games, and other related data."
- Read-only navigational links
- Nine link identifiers:

collection, maze, start, exit, current, north, south, east, west

Maze+XML - Format

Description

- Elements
- 2. Attributes
- 3. Link Relations
- 4. Data Types
- 5. Extensibility

NOTE:

The key words "MUST", "MUST NOT", "REQUIR and "OPTIONAL" in this document are to be inter

1. Elements

Below is a "map" of the Maze+XML media type. This ma



Message

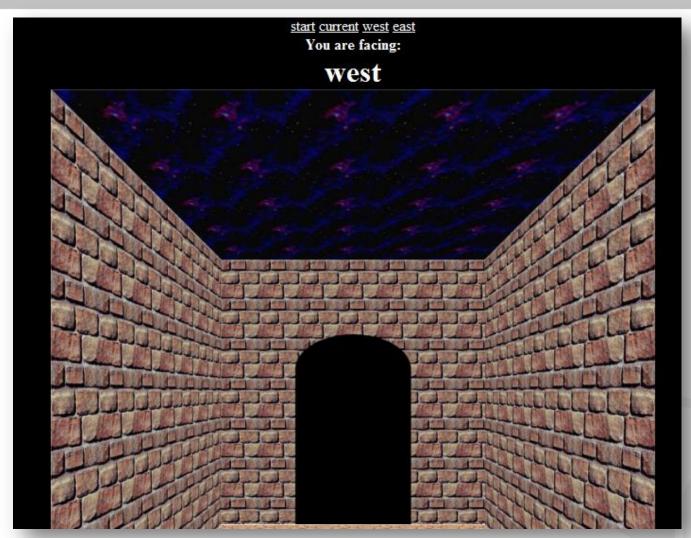


Server

```
2 private void Get(string[] accepted)
string accept = MimeParse.BestMatch(accepted);
     if(accept==string.Empty)
       Options (406);
       return;
     id = ctx.Request["id"];
     mv = ctx.Request["mv"];
     if (id == string.Empty)
       rtn = GetMazeList(accept);
     else
       if (mv != string.Empty)
         rtn = GetMove(id, mv, accept);
       else
         rtn = GetMaze(id,accept);
     ctx.Response.StatusCode = 200;
     ctx.Response.StatusDescription = "OK";
     ctx.Response.ContentType = accept;
     ctx.Response.Write(rtn);
```



Client



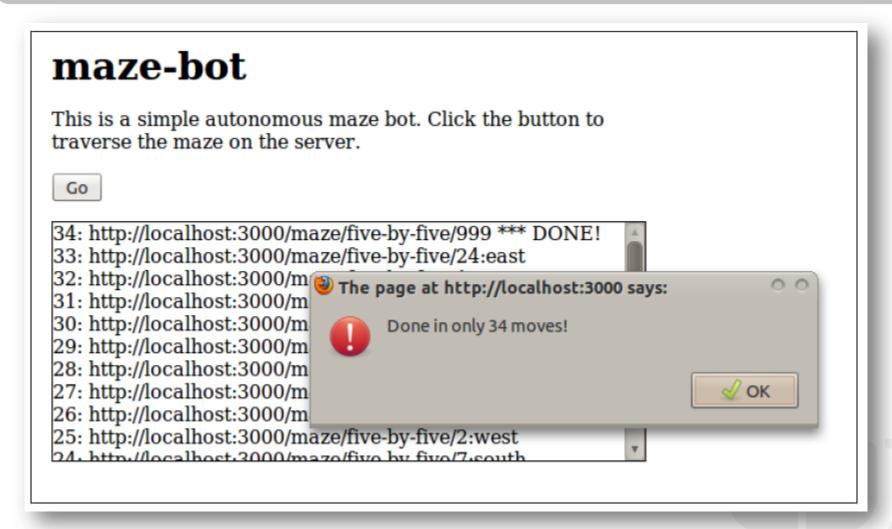


Client





Client





Client Code

```
110
         // is there an exit?
         href = getLinkElement('exit');
111
112
         if(href !== '') {
113
            g.done = true;
           printLine(href + ' *** DONE!');
114
           alert('Done in only ' + --g.idx + ' moves!');
115
116
            return;
117
118
119
         // is there an entrance?
120
         if(flg === false && g.start === false) {
           href = getLinkElement('start');
121
122
           if(href !== '') {
123
             flg = true;
124
             g.start = true;
125
              g.facing = 'north';
126
             printLine(href);
127
128
129
130
         // ok, let's "wall-follow"
131
         if(flg === false) {
132
           rules = g.rules[g.facing];
133
           for(i = 0, x = rules.length; i < x; i++) {
134
             href = getLinkElement(rules[i]);
135
             if(href !== '') {
136
               flg = true;
                g.facing = rules[i];
137
                printLine(href);
138
139
                break;
140
141
142
143
         // update pointer, handle next move
144
145
         if(href !== '') {
```



In the wild...



Darrel Miller

- "A good example of using link relations to convey domain specific semantics."
- "Has been a good test bed for trying to develop a UI transparently that tracks the state of the user agent as it navigates between representations."





Darrel Miller – C#

```
var link = new Link() {Target = new Uri("http://amundsen.com/examples/mazes/2d/five-by-five/")};
restagent.NavigateTo(link);
var startlink = restagent.CurrentContent.GetLink<StartLink>();
restagent.NavigateTo(startlink);
// Pick first available door
var firstlink = (from lk in restagent.CurrentContent.GetLinks() where !(lk is CurrentLink || lk is
restagent.NavigateTo((Link)firstlink);
var linkfrom = firstlink;
while (restagent.CurrentContent.GetLink<ExitLink>() == null) {
    Link chosenLink = null;
    var availablelinks = (from lk in restagent.CurrentContent.GetLinks() select lk).ToDictionary(lk
    switch(linkfrom.Relation) {
        case "east":
            chosenLink = ChooseDoor(availablelinks, "south", "east", "nort
            break;
        case "west":
            chosenLink = ChooseDoor(availablelinks, "north", "west", "sout
            break;
        case "south":
            chosenLink = ChooseDoor(availablelinks, "west", "south", "east
            break:
        case "north":
            chosenLink = ChooseDoor(availablelinks, "east", "north", "west
            break;
    Console.WriteLine("Going : " + chosenLink.Relation);
```



Yannick Loiseau

- "I can say that a non-restful architecture would have been a lot harder to deal with in bash, because hypermedia obviously made the maze exploration really easy"
- "I think that Link headers would be even easier to deal with..."





Yannick Loiseau - Python

```
1 #!/bin/env python
2 # Python solution to mamund's maze problem (functional style)
 3 # see http://amundsen.com/examples/misc/maze-client.html
 5 from xml.etree.ElementTree import XML
 6 from httplib2 import Http
 8 MAZE = "http://amundsen.com/examples/mazes/2d/five-by-five/"
 9 RULES = {
       'east' : ['south', 'east', 'north', 'west'],
       'south' : ['west', 'south', 'east', 'north'],
       'west' : ['north', 'west', 'south', 'east'],
13
       'north' : ['east', 'north', 'west', 'south']
14 }
16 def get(uri):
17
       """ return the XML from the given uri """
       resp, content = Http().request(
                         uri,
                         headers={
21
                            'Accept':
                              "application/vnd.amundsen.maze+xml"})
       return XML (content)
24
25 def get links(uri):
26
27
       return a dict {rel: href} of the <link>s found at the given uri
```

Yannick Loiseau - Bash

```
53 function get {
     # return the maze+xml from the given uri
   local uri="${1:?}"
56 curl -sL --compressed \
          -H 'Accept: application/vnd.amundsen.maze+xml' \
         "$uri" |
60 }
64 function get links {
     # return rel href for the given uri
     local uri="${1:?}"
   get "$uri" | grep -o '<link [^>]*/>' | tr "'" '"' |
   grep -v 'rel="current"' |
     while read line; do
          echo $(get rel "$line") $(get href "$line")
      done
73 function get href {
       echo "$1" | sed 's!.*href="\([^"]*\)".*!\1!'
76 function get rel {
       echo "$1" | sed 's!.*rel="\([^"]*\)".*!\1!'
```



Characteristics

- Read-Only navigational links
- Limited set of identifiers
- Domain specific

Benefits

- Simple, direct design
- Easy to create servers/clients
- M2M works when algorithm is available

Costs

- Limited reach
- M2M clients challenge evolvability



Maze+XML - Format

Description

- 1. Elements
- 2. Attributes
- 3. Link Relations
- 4. Data Types
- 5. Extensibility

NOTE:

The key words "MUST", "MUST NOT", "REQUIR and "OPTIONAL" in this document are to be inter

1. Elements

Below is a "map" of the Maze+XML media type. This ma

"Pardon me, did you say 'links'?"



"The H Factor of a media-type is a measure of the level of hypermedia support within that media-type."

"H Factor values can be used to compare and contrast media types in order to aid in selecting the proper media-type(s) for your

implementation."

REST: From Research to Practice: Hypermedia Types, 2011

- Mike Amundsen



Analyzing Media Types

```
<html>
  <head>
    <title>H-Factor Sample</title>
  </head>
  <body>
    <img src="..." class="logo" />
    >
      <a href="..." class="home">Home</a>
    <form action="..." class="search">
      <input name="search" value="" />
      <input type="submit" />
    </form>
  </body>
</html>
```



Analyzing Media Types

```
<html>
  <head>
    <title>H-Factor Sample</title>
  </head>
  <body>
   <img src="..." class="logo" />
    <q>>
     <a href="..." class="home">Home</a>
    <form action="..." class="search">
     <input name="search" value="" />
     <input type="submit" />
   </form>
  </body>
</html>
```

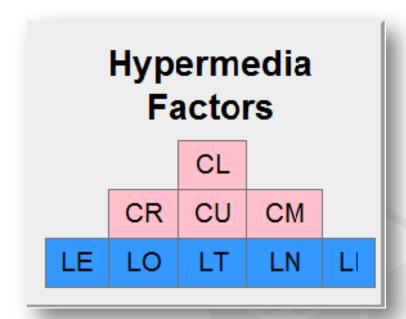


Analyzing Media Types

```
<html>
 <head>
   <title>H-Factor Sample</title>
 </head>
 <body>
   <LE src="..." class="logo" />
   >
     <LO href="..." class="home">Home</LO>
   <LT action="..." class="search">
     <input name="search" value="" />
     <input type="submit" />
   </LT>
 </body>
</html>
```

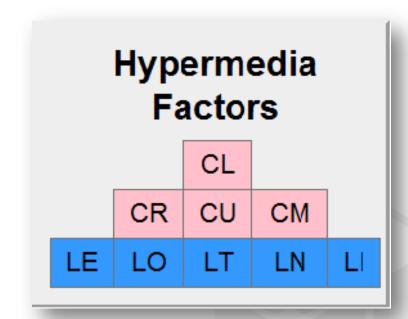


- There are five LINK Factors (LO, LE, LT, LI, LN)
- There are four CONTROL Factors (CR, CU, CM, CL)





- There are five LINK Factors (LO, LE, LT, LI, LN)
- There are four CONTROL Factors (CR, CU, CM, CL)





Linking

Outbound Links (LO)



- Outbound Links (LO)
- Embedded Links (LE)



- Outbound Links (LO)
- Embedded Links (LE)
- Templated Links (LT)

```
<html:form method="get" action="...">
...
<html:form>
```



- Outbound Links (LO)
- Embedded Links (LE)
- Templated Links (LT)
- Idempotent Links (LI)

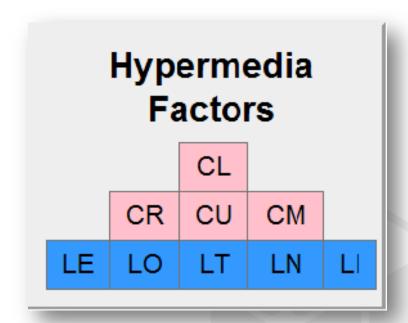


- Outbound Links (LO)
- Embedded Links (LE)
- Templated Links (LT)
- Idempotent Links (LI)
- Non-Idempotent Links (LN)

```
<html:form method="post" action="...">
...
<html:form>
```



- There are five LINK Factors (LO, LE, LT, LI, LN)
- There are four CONTROL Factors (CR, CU, CM, CL)





Control

Request Controls (CR)

```
<xsl:include href="..."
accept="application/rss" />
```



Control

- Request Controls (CR)
- Update Controls (CU)

```
<html:form method="..." action="..."
enctype="text/plain" />
```



Control

- Request Controls (CR)
- Update Controls (CU)
- Method Controls (CM)

```
<html:form method="post" action="...">
...
<html:form>
```




Control

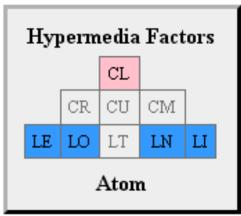
- Request Controls (CR)
- Update Controls (CU)
- Method Controls (CM)
- Link Controls (CL)

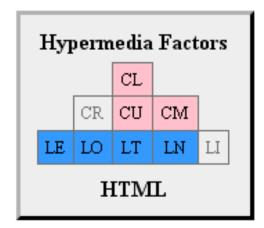
```
<html:link href="..." rel="stylesheet" />
```



- A pre-defined collection of H-Factors is called a "Media Type"
- Each media type has it's own "H-Factor" signature.









H-Factors document the Affordances of the Media Type



"OK, media types, affordances, I see...



Design #2: A read/write hypermedia type



- Collection+JSON media type
- First designs in early 2011, registered w/ IANA mid 2011
- "...a JSON-based read/write hypermedia-type designed to support management and querying of simple collections."
- It's Atom w/ LT + templated writes
- Very limited link identifiers
 - collection, item, templates, query

Contents

- 1. General Concepts
- Objects
- 3. Arrays
- 4. Properties
- 5. Link Relations
- 6. Data Types
- 7. Extensibility
- 8. Acknowledgements
- 9. References
- Update History

NOTE:

The key words "MUST", "MUST NOT", '"RECOMMENDED", "MAY", and "OPTI



```
{
    - collection: {
        href: "http://localhost:3000/collection",
        + links: [ ... ],
        + items: [ ... ]
    },
    + queries: [ ... ],
    + template: { ... }
}
```



```
- collection: {
     href: "http://localhost:3000/collection",
   - links: [
            prompt: "Hypermedia",
            href: "http://amundsen.com/hypermedia/",
            rel: "http://amundsen.com/relations/hypermedia"
         },
            prompt: "Media Types",
            href: "http://amundsen.com/media-types/",
            rel: "http://amundsen.com/relations/media-types"
   + items: [ ... ]
  },
```



```
- collection: {
     href: "http://localhost:3000/collection",
   + links: [ ... ],
   - items: [
            href: "http://localhost:3000/collection/1",
           - data: [
                    name: "title",
                    value: "first task"
                },
                    name: "completed",
                    value: "false"
                 },
```



```
- collection: {
     href: "http://localhost:3000/collection",
   + links: [ ... ],
   + items: [ ... ]
  },
- queries: [
         prompt: "Open Items",
         href: "http://localhost:3000/collection/queries/open",
         rel: "http://amundsen.com/relations/open"
     },
         prompt: "Closed Items",
         href: "http://localhost:3000/collection/queries/closed",
         rel: "http://amundsen.com/relations/closed"
```



```
- collection: {
     href: "http://localhost:3000/collection",
   + links: [ ... ],
   + items: [ ... ]
  },
+ queries: [ ... ],
- template: {
   - data: [
             name: "title",
             value: "",
             prompt: "Title"
         },
             name: "completed",
             value: "",
```



Server

```
/* handle default task list */
42
    app.get('/collection/tasks/', function(req, res){
43
44
      var view = '/ design/example/ view/due date';
45
46
      db.get(view, function (err, doc) {
47
        res.header('content-type',contentType);
48
        res.render('tasks', {
49
          site : 'http://localhost:3000/collection/tasks/',
50
          items : doc
51
52
        });
      });
53
    });
54
55
56
    /* filters */
    app.get('/collection/tasks/;queries', function(req, res){
57
      res.header('content-type',contentType);
58
      res.render('queries', {
59
        layout : 'item-layout',
60
        site : 'http://localhost:3000/collection/tasks/'
61
62
      });
```



Server

```
/* handle creating a new task */
149
150
     app.post('/collection/tasks/', function(req, res){
151
       var description, completed, dateDue, data, i, x;
152
153
       // get data array
154
       data = req.body.template.data;
155
156
       // pull out values we want
157
       for(i=0,x=data.length;i<x;i++) {</pre>
158
         switch(data[i].name) {
159
            case 'description' :
160
              description = data[i].value;
161
              break;
162
           case 'completed' :
163
              completed = data[i].value;
164
              break;
165
           case 'dateDue' :
166
167
              dateDue = data[i].value;
              break;
168
169
```



Server

```
229
     /* handle deleting existing task */
230
     app.delete('/collection/tasks/:i', function(req, res) {
231
       var idx = (req.params.i | '');
       var rev = req.header("if-match", "*");
232
233
       db.remove(idx, rev, function (err, doc) {
234
235
         if(err) {
236
           res.status=400;
           res.send(err);
237
238
         else {
239
           res.status= 204;
240
           res.send();
241
242
       });
243
     3):
244
```



Client Code

```
g.data = {};
      g.item = {};
8
      g.collectionUrl = '';
9
      g.contentType = 'application/collection+json';
10
      g.filterUrl = '';
11
12
      g.inputForm=true;
13
      g.editForm=true;
14
15
      function init() {
16
        g.filterUrl = getArg('filter');
17
        if(g.filterUrl!=='') {
18
           loadList(unescape(g.filterUrl));
19
20
        else {
21
           loadList();
22
23
         showLinks();
24
         showItems();
25
         showQueries();
26
         buildTemplate();
27
28
```



Client Code

```
function processData(coll) {
190
          var i, x, ul, li, sp;
191
192
          ul = document.createElement('ul');
193
194
          if(coll) {
195
            for(i = \emptyset, x = coll.length; i < x; i++) {
196
              if(coll[i].name && coll[i].value) {
197
                li = document.createElement('li');
198
                sp = document.createElement('span');
199
                sp.className = coll[i].name;
200
                sp.title = coll[i].name;
201
                sp.innerHTML = coll[i].value;
202
                li.appendChild(sp);
203
                ul.appendChild(li);
204
205
206
207
          return ul;
208
209
```



Client Code

```
function buildTemplate() {
211
         var dst, coll, i, x, form, fset;
212
213
          dst = document.getElementById('write-template');
214
215
         if(dst) {
           form = templateForm();
216
           fset = document.createElement('fieldset');
217
218
            coll = g.data.collection.template.data;
219
            for(i = \emptyset, x = coll.length; i < x; i++) {
220
              fset.appendChild(processInputElement(coll[i]));
221
222
223
            fset.appendChild(templateButtons());
224
            form.appendChild(fset);
225
226
            dst.appendChild(templateLink());
227
            dst.appendChild(form);
228
229
230
```



Client App

Collection+JSON Author Profile Add Task Item 0 Find my keys 2011-09-30 Item 1 Clean up my workspace 2011-10-01 Item 2 Drop a few things at the trash dump 2011-10-02 Item 3 This is my third task. true

- All tasks
- Open tasks
- Closed tasks
- Date Range

Description

Date Due (yyyy-mm-dd)

Completed (true/false)?

Completed (true/false)?

Completed (true/false)?

Completed (true/false)?

Completed (true/false)?

Completed (true/false)?



2011-11-30

2011-12-29

This is my second task.

This is my first task. 2011-12-31

Item 4

Item 5

Client App

```
File Edit View Terminal Help
mca@mca-desktop:~$ node add-task.js
*** Usage:
node add-task.js "<description>" "<dueDate>" [<completed>]
  Where:
    <description> is text of task (in quotes)
    <dueDate> is YYYY-MM-DD (in quotes)
    <completed> is true|false
mca@mca-desktop:~$ node add-task.js "update command line app" "2011-09-21"
*** task added!
mca@mca-desktop:~$
```



In the wild...



- Nokia Research Live Mixed Reality Vlad Stribu
- "[Collection+JSON] ... allows us to develop authoring tools that have the ability to self-adapt the user interface to the usage context."





- Nokia Research Live Mixed Reality Vlad Stribu
- "Collection+JSON was close enough to what we were looking for..."
- "Most important factor that influenced our decision was the community around this format..."







CloudApp – Larry Marburger

- "CloudApp allows you to share images, links, music, videos and files."
- "[Due to developer team changes] we had some setbacks with the Mac app and subsequently the API. We just started working with another developer who's making amazing progress."

CloudApp

Media Type

The CloudApp media type accepts and retype. For convenience, this media type is



- ember.js Yehuda Katz
- "A framework for creating ambitious applications."
- "By default, it's somewhat repetitive, but that can be addressed..."
- "It was straight-forward to extend it with features I needed"
- "I am starting to feel like with the number of extensions, I should consider [creating] my own media type."





Characteristics

- Read/Write w/ Templates
- Small set of link identifiers
- General "List Domain" handler

Benefits

- Limited design means simple parser
- Servers easy, clients harder
- Built-in support for custom domain annotations

Costs

- Domain mapping is more difficult
- M2M clients limited to pre-declared vocabulary

Contents

- 1. General Concepts
- 2. Objects
- 3. Arrays
- 4. Properties
- 5. Link Relations
- 6. Data Types
- 7. Extensibility
- 8. Acknowledgements
- 9. References
- 10. Update History

NOTE:

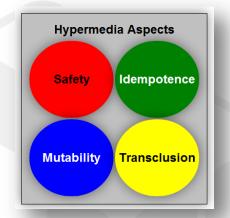
The key words "MUST", "MUST NOT", "RECOMMENDED", "MAY", and "OPTI

"So, are all affordances essentially the same?"



"For the purposes of applying affordances to hypermedia, there are four important aspects to consider"

```
<uber
safe="true|false"
idempotent="true|false"
mutable="true|false"
transclude="true|false" />
```






Safe

The HTTP protocol supports a number of "safe" actions such as HEAD, and GET.

```
<!-- HTML:A -->
<uber
href="..."
safe="true"
idempotent="true"
mutable="false"
transclude="false" />
```






Safe

- The HTTP protocol supports a number of "safe" actions such as HEAD, and GET.
- The HTTP methods PUT, POST, and DELETE are categorized as "unsafe" actions.

```
<!-- atom:link@rel="edit" -->
<uber
href="..."
safe="false"
idempotent="true"
mutable="false"
transclude="false" />
```






Idempotent

When an HTML:FORM element has the METHOD property set to "get" it represents an idempotent action.

```
<!-- html:form@method="get" -->
<uber
href="/search{?query,max-returned}"
safe="true"
idempotent="true"
mutable="true"
transclude="false" />
```






Idempotent

- When an HTML:FORM element has the METHOD property set to "get" it represents an idempotent action.
- When the same property is set to "post" the affordance represents a non-idempotent action.

```
<!-- html:form@method="post" -->
<uber
href="/blog-post/"
body="{title,body}"
safe="false"
idempotent="false"
mutable="true"
transclude="false" />
```






Mutability

HTML:FORM affords mutability


```
<!-- html:form@method="post" -->
<uber
href="/blog-post/"
body="{title,body}"
safe="false"
idempotent="false"
mutable="true"
transclude="false" />
```





- Mutability
- HTML:FORM affords mutability
- HTML:LINK is immutable

```
<!-- html:link -->
<uber
href="/styles/main.css"
safe="true"
idempotent="true"
mutable="false"
transclude="true" />
```

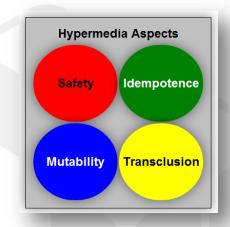




Transclusion

HTML:IMG affords transclusion

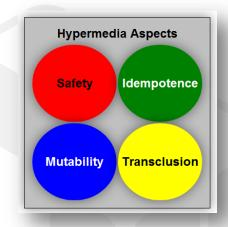
```
<!-- html:img -->
<uber
href="/images/logo.png"
safe="true"
idempotent="true"
mutable="false"
transclude="true" />
```





- Transclusion
- HTML:IMG affords transclusion
- HTML:A does not

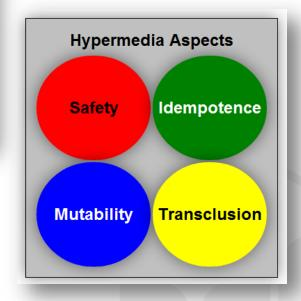
```
<!-- HTML:A -->
<uber
href="..."
safe="true"
idempotent="true"
mutable="false"
transclude="false" />
```





However, this single affordance is not very usable.

```
<uber
safe="true|false"
idempotent="true|false"
mutable="true|false"
transclude="true|false" />
```





Media types should be usable



Messages should be usable



APIs should be usable



Design #3: Aspects, Factors, Abstractions



ALPS profile URI

- First designs in early 2011 (not registered)
- "The purpose of Application-Level Profile Semantics (ALPS) is to document the application-level semantics of a particular implementation."
- "The example profile here contains details on customizing the XHTML media type for a specific application domain:
 - Micro-blogging."

- · General Description
- Goals
- The Experiment
- Compliance
- Design Characteristics
- Additional Constraints
- Semantic Profile
- Acknowledgements
- References

General Description

The purpose of Application-Level Profile Semi is accomplished by describing elements of res returned (i.e. semantic HTML ala Microforma current application.



ALPS profile URI

- Multiple parties building their own client or server applications without seeing each other's work or accessing a running "reference" implementation.
- Developers are expected to rely on the constraints and definitions found in this document (and the referenced RFCs) as the sole instruction.
 - General Description
 - Goals
 - The Experiment
 - Compliance
 - Design Characteristics
 - Additional Constraints
 - Semantic Profile
 - Acknowledgements
 - References

General Description

The purpose of Application-Level Profile Sem is accomplished by describing elements of res returned (i.e. semantic HTML ala Microforma current application.



Messages



Messages



Messages



Server Code

```
// add a message
139
     app.post('/microblog/messages/', function(req, res) {
140
141
       validateUser(req, res, function(req,res) {
142
143
144
         var text, item;
145
         // get data array
146
         text = req.body.message;
147
148
         if(text!=='') {
           item = {};
149
            item.type='post';
150
            item.text = text;
151
152
            item.user = req.credentials[0];
            item.dateCreated = now();
153
154
155
           // write to DB
           db.save(item, function(err, doc) {
156
             if(err) {
157
                res.status=400;
158
                res.send(err);
159
160
161
              else {
                res.redirect('/microblog/', 302);
162
163
            });
164
165
         else {
166
            return badReqest(res);
167
       31.
```



Client Code



Client App

- Home
- Users
- Register

Microblog

Home

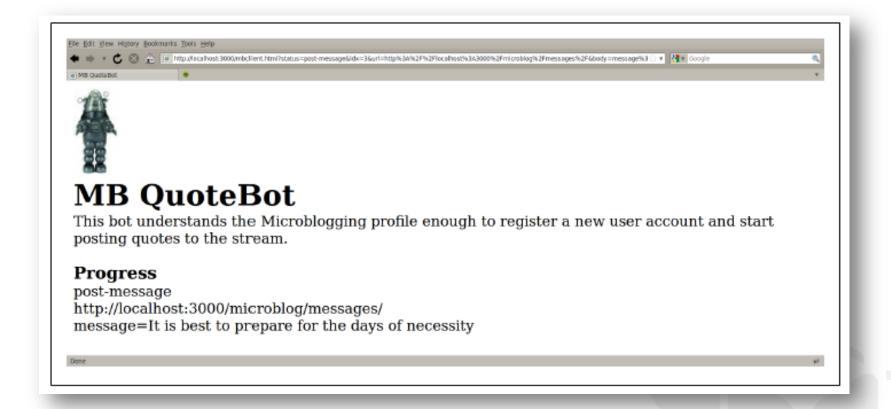
What's Up?

Submit Reset

- this is another test @ 2011-10-25 24:13:32 by MikeA
- another test here @ 2011-10-25 02:57:10 by MikeA
- this is a test @ 2011-10-25 02:55:54 by MikeA
- RT @Jon "the Troll" Moore: now seeing Darrell Miller talk about #restagent #restfest @ 2011-08-20 19:47:04 by restfestbot
- now seeing Darrell Miller talk about #restagent #restfest @ 2011-08-20 19:47:01 by the troll
- RT @Jon "the Troll" Moore: i really liked randall's talk #restfest @ 2011-08-20 15:40:40 by restfestbot
- i really liked randall's talk #restfest @ 2011-08-20 15:40:21 by the troll
- RT @Erik Mogensen: I'm bummed that I'm not at #restfest. @ 2011-08-20 12:48:51 by restfestbot
- RT @Jon "the Troll" Moore: i am trolling for #restfest retweets @ 2011-08-20 12:48:40 by restfestbot



Client Bot





Client Bot

```
/* form@class="add-user" */
g.user = {};
g.user.user = 'robieBot5';
g.user.password = 'robie';
g.user.email = 'robie@example.org';
g.user.name = 'Robie the Robot';
g.user.description = 'a simple quote bot';
g.user.avatar = 'http://amundsen.com/images/robot.jpg';
g.user.website = 'http://robotstxt.org';
/* form@class="message-post" */
g.msg = \{\};
g.msg.message = '';
                        /* some aesop's quotes to post */
                        g.quotes = [];
                        g.quotes[0] = 'Gratitude is the sign of noble souls';
                        g.quotes[1] = 'Appearances are deceptive';
                        g.quotes[2] = 'One good turn deserves another':
                        g.quotes[3] = 'It is best to prepare for the days of necessity';
                        g.quotes[4] = 'A willful beast must go his own way';
                        g.quotes[5] = 'He that finds discontentment in one place is not likely to find
                       appiness in another';
                        g.quotes[6] = 'A man is known by the company he keeps';
                        g.quotes[7] = 'In quarreling about the shadow we often lose the substance';
                        g.quotes[8] = 'They are not wise who give to themselves the credit due to others';
                        g.quotes[9] = 'Even a fool is wise-when it is too late!';
```



Client Bot

```
if(ajax.status===200) {
  switch(g.status) {
    case 'start':
      findUsersAllLink(doc);
      break;
    case 'get-users-all':
      findMyUserName(doc);
      break;
    case 'get-register-link':
      findRegisterLink(doc);
      break;
    case 'get-register-form':
      findRegisterForm(doc);
      break;
    case 'post-user':
      postUser(doc);
      break:
    case 'get-message-post-link':
      findMessagePostForm(doc);
      break;
    case 'post-message':
      postMessage(doc);
      break;
    case 'completed':
      handleCompleted(doc);
      break;
    default:
      alert('unknown status: ['+g.status+']');
      return;
```



"In the wild..."



Rstat.us - Carol Nichols

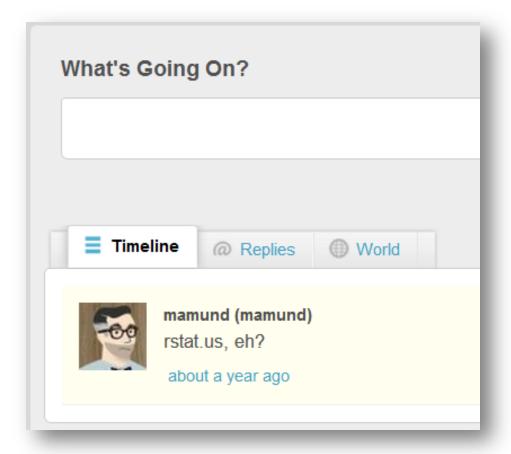
- "There are two things that make rstat.us special: simplicity and openness."
- "[S]ince we already have a full-functioning end-user facing site, the ALPS microblogging spec means adding a few attributes rather than having to maintain a totally separate API interface."
- "The current way of presenting the ALPS spec is [too] flat."







Rstat.us – Carol Nichols







Rstat.us – Carol Nichols

```
<form accept-charset="UTF-8" action="/updates"</pre>
      class="update-form" id="update-form" method="post" name="update_form">
      4 -
 6
      </div>
      <h4>What's Going On?</h4>
      <div id='update-content'>
        <textarea id='update-textarea' name='text'></textarea>
10
11 -
      </div>
      <div id='update-info'>
12
        <input id='update-referral' name='referral_id' type='hidden' value=''>
13 -
        <input class='button' id='update-button' type='submit' value='Share'>
<div id='update-count' title='Characters remaining'></di>
14 🗀
15
      </div>
16
17 </form>
```



Characteristics

- **Domain Semantics Only**
- Media-type agnostic

Benefits

- Focused on problem domain
- Treats "pages" as the "API"

Costs

- Very abstract model
- Tough to document
- Seems "over complex" esp. for M2M cases

- · General Description
- Goals
- The Experiment
- Compliance
- Design Characteristics
- · Additional Constraints
- · Semantic Profile
- Acknowledgements
- References

General Description

The purpose of Application-Level Profile Sem is accomplished by describing elements of res returned (i.e. semantic HTML ala Microformat current application.



ALPS for HTML

"If HTML is not the only media-type we need..."



ALPS for HTML

"How do you choose?"



Mapping your domain to HTTP



- Designing messages is the primary work
- Focus on mapping to payloads, not identifiers
- Survey existing media types first
- If you can't find a suitable H-Factor signature match, consider designing your own.
- Pro Tip: you can always find a match.



O'REILLY'

ML5 & Node

Mibe Amundsen

- Start with a format (XML, JSON, HTML, etc.)
- You might need to support more than one
- Don't assume you can "cross-map" formats easily

Pro Tip: you almost always need to support more than one.



O'REILLY'

HTML5 & Node


Mibe Amundsen

Select your other design elements as needed

Hypermedia Design Elements			
State Transfer	Read-Only	Predefined	Ad-Hoc
Domain Style	Specific	General	Agnostic
Application Flow	None	Intrinsic	Applied



- Represent State, not Objects
- Remember both data and transitions
- Craft lots of messages
- Pro Tip: you can never have enough messages






When you are sure you have:

- The proper format
- The right H-Factor signature
- The correct mapping of domain to messages
- Sufficent message examples

Then, and only then...





You can start writing the code



Because...



The code is only the implementation



The code is only the implementation

The media type is the design.




And if you get the design right...



Your users will be able to do things



Your users will be able to do things





Your users will be able to do things you never imagined



Mike Amundsen

The Costs and Benefits of Building Hypermedia APIs (with Node.js)

@mamund



